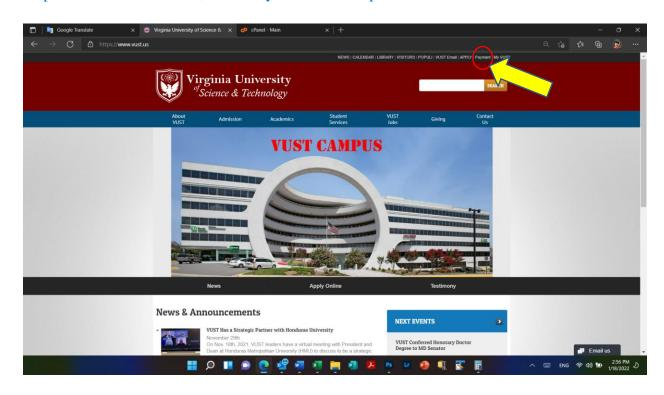
HOW TO PAY YOUR TUITION AND FEES

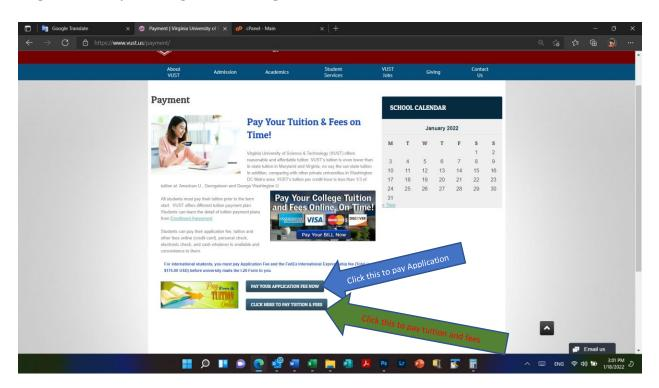
There are few ways to pay your tuitions and fees:

1. Online payment by using your credit card or debit card.

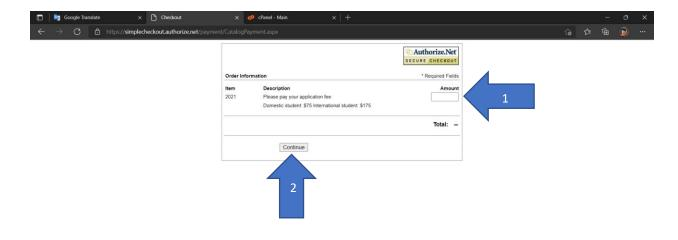
Step 1: In VUST's website, click "Payment" in the top menu bar:



Step 2: Then Payment Page will show up as below:

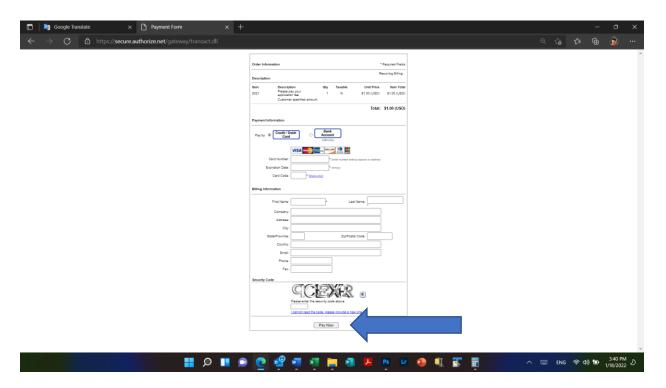


A. Click button of "Pay your Application Fee" to pay your application fee of \$75.00 and International FedEx shipping fee of \$100.00 of you need VUST FedEx I-20 Form to oversea address.





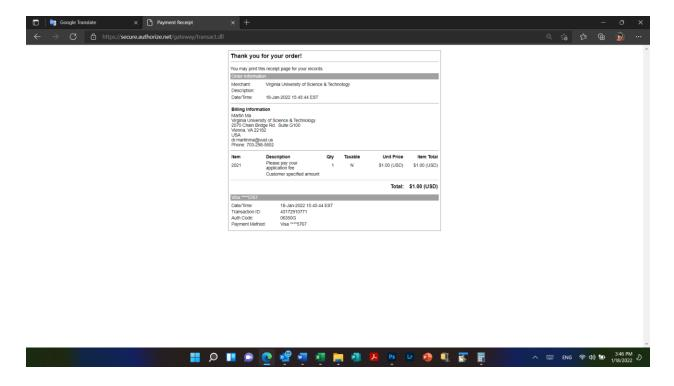
Please enter the amount of payment and then click "Continue" to follow the instruction to step-by-step to pay it. For example, I pay \$1.00"



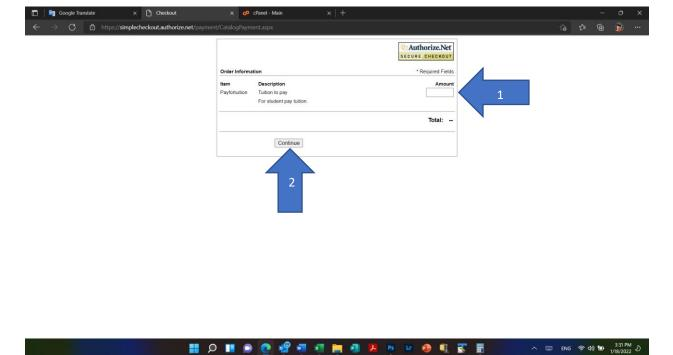
You have to fill in all items of this form (Card information, Billing Address, phone and email, except Fax number) with all correct information.

After you fill out all information, click "Pay Now" button to submit your payment.

If successful, you will have a receipt on screen and print it or take a photo as the payment proof.

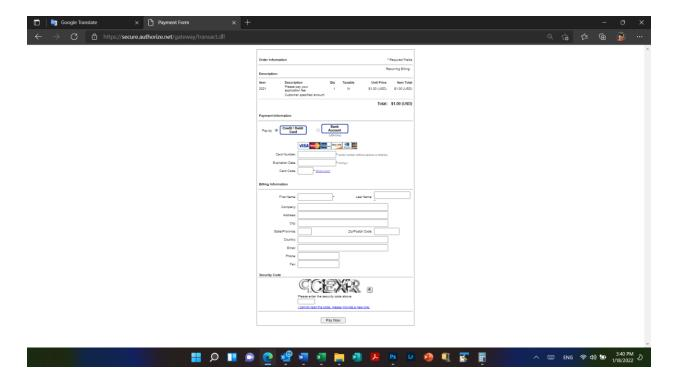


B. Click button of "Click here to pay tuition & Fees" to pay your current term's tuition and fees depending on how many credits you registered to take.



Please enter the amount of payment and then click "Continue" to follow the instruction to step-by-step to pay it.

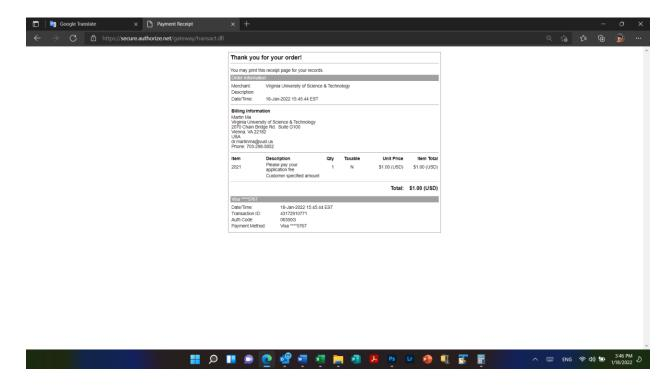
For example, I pay \$1.00:



You have to fill in all items of this form (Card information, Billing Address, phone and email, except Fax number) with all correct information.

After you fill out all information, click "Pay Now" button to submit your payment.

If successful, you will have a receipt on screen and print it or take a photo as the payment proof.



2. Pay by using person Check or Cashier's Check

You also can pay tuition and fees by using your personal checks or your bank Cashier's Check in University Financial Office.

3. Pay by Cash

You can pay your tuition and feed by the US cash/money order in University Financial Office.